



SICK Sensor Intelligence.

**CONTRAST SENSORS** 

**CONTRAST SENSORS** 



## Ordering information

Туре	Part no.
KTM-WP11182P	1062201

Other models and accessories → www.sick.com/KTM\_Prime

Illustration may differ



# Detailed technical data

#### Features

Dimensions (W x H x D)	12 mm x 31.5 mm x 21 mm
Sensing distance	12.5 mm
Sensing distance tolerance	± 3 mm
Housing design (light emission)	Small
Light source	LED, RGB <sup>1)</sup>
Wave length	470 nm, 525 nm, 625 nm
Light emission	Long side of housing
Light spot size	1.5 mm x 6.5 mm
Light spot direction	Vertical <sup>2)</sup>
Receiving filters	None
Adjustment	Teach-in button
Teach-in mode	2-point teach-in static/dynamic + proximity to mark ET: Teach-in dynamic

 $^{1)}$  Average service life: 100,000 h at  $T_U$  = +25 °C.

<sup>2)</sup> In relation to long side of housing.

## Mechanics/electronics

Supply voltage	12 V DC 24 V DC <sup>1)</sup>
Ripple	$\leq$ 5 V <sub>pp</sub> <sup>2)</sup>

1) Limit values: DC 12 V (-10 %) ... DC 24 V (+20 %). Operation in short-circuit protected network max. 8 A.

 $^{2)}\ensuremath{\,\text{May}}\xspace$  not exceed or fall below U  $_v$  tolerances.

<sup>3)</sup> Without load.

<sup>4)</sup> With light/dark ratio 1:1.

<sup>5)</sup> Signal transit time with resistive load.

<sup>6)</sup> Total current of all Outputs.

CONTRAST SENSORS

Current consumption	< 50 mA <sup>3)</sup>
Switching frequency	15 kHz <sup>4)</sup>
Response time	32 μs <sup>5)</sup>
Jitter	15 µs
Switching output	PNP
Switching output (voltage)	PNP: HIGH = $U_V \le 2 V / LOW$ approx. 0 V
Switching mode	Light/dark switching
Output current I <sub>max.</sub>	50 mA <sup>6)</sup>
Input, dynamic teach-in (ET)	PNP: Teach: U = 10,8 V $<$ U <sub>V</sub> PNP: Run: U $<$ 2 V or open
Retention time (ET)	28 ms, non-volatile memory
Time delay	None
Connection type	Cable with M12 male connector, 4-pin, 0.2 m
Protection class	III
Circuit protection	U <sub>V</sub> connections, reverse polarity protected Output Q short-circuit protected Interference pulse suppression
Enclosure rating	IP67
Weight	20 g
Housing material	Plastic, ABS
Optics material	Plastic, PMMA
Indication	LED indicator green: power on LED indicator, yellow: Status switching output Q

 $^{1)}$  Limit values: DC 12 V (-10 %) ... DC 24 V (+20 %). Operation in short-circuit protected network max. 8 A.  $^{2)}$  May not exceed or fall below U<sub>v</sub> tolerances.

<sup>3)</sup> Without load.

<sup>4)</sup> With light/dark ratio 1:1.

<sup>5)</sup> Signal transit time with resistive load.

<sup>6)</sup> Total current of all Outputs.

# Ambient data

Ambient operating temperature	-10 °C +55 °C
Ambient temperature, storage	-20 °C +75 °C
Shock load	According to IEC 60068
UL File No.	NRKH.E348498 & NRKH7.E348498

### Classifications

ECI@ss 5.0	27270906
ECI@ss 5.1.4	27270906
ECI@ss 6.0	27270906
ECI@ss 6.2	27270906
ECI@ss 7.0	27270906
ECI@ss 8.0	27270906
ECI@ss 8.1	27270906
ECI@ss 9.0	27270906

CONTRAST SENSORS

ECI@ss 10.0	27270906
ECI@ss 11.0	27270906
ETIM 5.0	EC001820
ETIM 6.0	EC001820
ETIM 7.0	EC001820
ETIM 8.0	EC001820
UNSPSC 16.0901	39121528

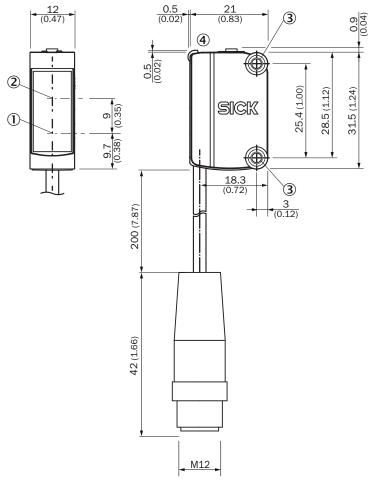
# Connection/pin assignment

Connection type	Cable with M12 male connector, 4-pin, 0.2 m
Pin assignment	
BN 1	+ (L+)
WH 2	ET
BU 3	- (M)
ВК 4	Q

# CONTRAST SENSORS

## Dimensional drawing (Dimensions in mm (inch))

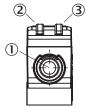
KTM-Mxxxx2P, KTM-Wxxxx2P



- ① Center of optical axis, sender
- ② Center of optical axis, receiver
- ③ Mounting holes M3
- ④ Display and adjustment elements

### Adjustments

Display and adjustment elements



① Teach-in button

- ② LED yellow③ LED green

CONTRAST SENSORS

### Connection type

Connection type, see table: Connection/pin assignment

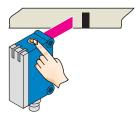
M12 male connector, 4-pin, A-coding

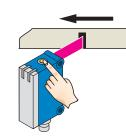
# Concept of operation

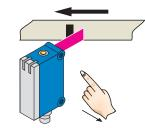
Setting the switching threshold (dynamic)

#### 1. Position background

2. Move at least the mark and background using the light spot.





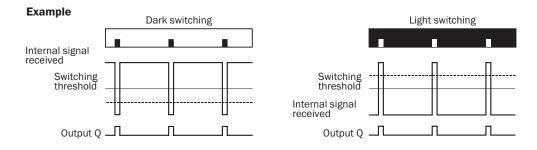


Press the teach-in button and keep it pressed. LED flashing slowly.

Keep the teach-in button > 3 < 30 s pressed.

Release the teach-in button.

Yellow LED will illuminate, when emitted light is on the mark.



#### **Switching characteristics**

The optimum emitted light is selected automatically (at RGB variants).

Static teach-in: light/dark setting is defined using teach-in sequence.

Dynamic teach-in: switching output active on mark, if background is longer in the field of view during the teach-in. The switching threshold is set in the center between the background and the mark.

If the button is pressed again within 10 s of the teach (> 20 ms < 10 s), the relative switching threshold is placed 75 % between mark (100 %) and background (0 %) (dotted line in Figure). Teach-in can also be performed using an external control signal.

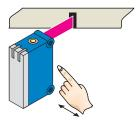
Keylock activation and deactivation: hold down teach-in button > 30 s.

Teach-in failure: yellow LED indicator and the transmitted light of the sensor flashing quickly. For dynamic teach-in with ET signal (5 Hz) via switching output Q.

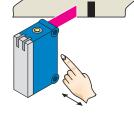
Setting the switching threshold (static)

#### 1. Position mark

#### 2. Position background



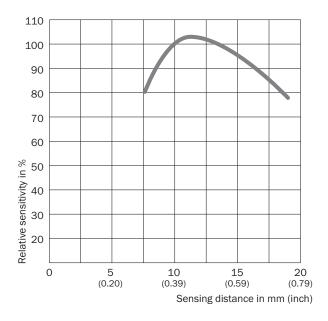
Press and hold teach-in button > 1 < 3 s. Yellow LED flashes slowly.



Press and hold teach-in button < 3 s. Yellow LED goes out.

# Sensing distance

## KTM-xxx1xxxx



### **Recommended accessories**

Other models and accessories -> www.sick.com/KTM\_Prime

	Brief description	Туре	Part no.
Mounting brac	ckets and plates		
	Mounting bracket for wall mounting, stainless steel, mounting hardware included	BEF-W100-A	5311520

CONTRAST SENSORS

	Brief description	Туре	Part no.
Plug connect	tors and cables		
<b>N</b>	Head A: female connector, M12, 4-pin, straight, A-coded Head B: Flying leads Cable: Sensor/actuator cable, PVC, unshielded, 5 m	YF2A14- 050VB3XLEAX	2096235
	Head A: male connector, M12, 4-pin, straight Cable: unshielded	STE-1204-G	6009932

# SICK AT A GLANCE

SICK is one of the leading manufacturers of intelligent sensors and sensor solutions for industrial applications. A unique range of products and services creates the perfect basis for controlling processes securely and efficiently, protecting individuals from accidents and preventing damage to the environment.

We have extensive experience in a wide range of industries and understand their processes and requirements. With intelligent sensors, we can deliver exactly what our customers need. In application centers in Europe, Asia and North America, system solutions are tested and optimized in accordance with customer specifications. All this makes us a reliable supplier and development partner.

Comprehensive services complete our offering: SICK LifeTime Services provide support throughout the machine life cycle and ensure safety and productivity.

For us, that is "Sensor Intelligence."

# WORLDWIDE PRESENCE:

Contacts and other locations -www.sick.com



Online data sheet

